





Hello Olympus class!

I hope you had fun flying your paper planes and that you found many living things in your garden Thank you to everyone who sent in photos of their work. What else have you been doing this week?

I have been playing lots of games with my family. My favourite games are draughts and dominoes. My daughters really enjoy playing a game called 'Settlers of Catan'. We also enjoy exercising together. We have been doing Joe Wick's workouts and sometimes we do the 'GoNoodle' videos. I have been doing 'Pizza man' and 'Footloose' with my children. Have you been keeping fit?

I have nearly finished reading 'The Beast of Buckingham Palace' and I would definitely recommend that you read it. The characters are so funny especially the old queen who fights the royal guards and knocks them out with her handbag! What have you been reading? Don't forget you can listen to stories online: <a href="https://stories.audible.com/discovery">https://stories.audible.com/discovery</a>

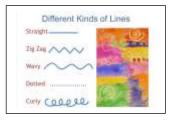
Here are this week's activities. Please try to complete as many as you can including the weekly challenge (don't forget to send me a photo of this activity.)

### Weekly challenge! ART: Moody Music

This term in art, we would have been learning about Vincent van Gogh! We would like you to listen to a piece of music (it could be anything from 'Baby shark', Disney's 'Under the sea', a classical piece or your favourite pop song).

As you listen to it, draw shapes and lines on a piece of paper to represent how it makes you feel or what you think it sounds likes. If it is happy music, what colours will you use? If is slow, will you draw long or short lines? What does you picture look like at the end of the song? You could listen to the song again and add more detail to your picture. Tell a parent or sibling why you chose your colours, shapes and patterns. (You could use paints, pencils or pastel to do this task.)

Please email a photo of your painting to <a href="mailto:head@ferndale.swindon.sch.uk">head@ferndale.swindon.sch.uk</a>. Please title your email Olympus followed by your name (so that Miss Horrobin can forward it onto me.).



#### Maths

- Doubling numbers: Collect some leaves or stones. Can you make number doubles? E.g. 2 leaves
   + another 2 leaves makes 4 leaves. How many number doubles can you make? With a parent
   or sibling, who can write out the most doubles in 2 minutes? (Parents have to wait for 30secs
   before starting!)
- Keep completing activities on Times Tables Rockstars and Mathletics as well as playing Mathletics live.

- Make some 2 digit number cards. Practice reading the numbers with a member of your family.
  Partition the numbers into tens and ones and write them down. E.g. 63 is 6 tens (60) and 3 ones (3) 60 + 3 = 63
- Use the partitioning method or column addition to help you solve addition number sentences (see sheet attached below).

### **English**

- Day 1: Watch the clip 'Taking, Flight' <a href="https://www.youtube.com/watch?v=Gj6V-xZgtlQ">https://www.youtube.com/watch?v=Gj6V-xZgtlQ</a> or read a story about a journey. What is the story/film about? What happens at the beginning, in the middle and at the end? Pick one setting from in the story or film clip (e.g. jungle/space etc.). Mind map some adjectives to describe it. Can you add some noun phrases? (E.g. calm, peaceful waves)
- Day 2: Write a short paragraph describing your setting. Use your senses to help you. What does your character see, hear, smell and feel? (See the example at the end of the letter).
- Day 3: Make a poster to explain exclamation sentences and include some examples.
- Day 4: Can you add an exclamation sentence at the end of your description? E.g. What a creepy jungle that was!
- Handwriting: Write out these sentences making sure you join the letters correctly and have clear descenders and ascenders (below/above the line):

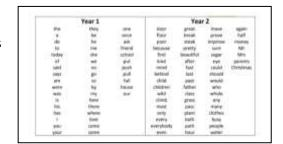
Time to play. Tie your shoes. Eat your apple.

Apostrophes and contractions

A contraction is when 2 words are shortened into I word. I am becomes I'm. Look through books and find contractions. Make a list of contractions making sure that you spell them correctly. Challenge: can you write the contraction as 2 separate words? <a href="https://www.youtube.com/watch?v=sEGPVtxesjM">https://www.youtube.com/watch?v=sEGPVtxesjM</a> Make your own caterpillar contractions to display in your garden.



Spelling: Year 1 and Year 2 Common Exception Words
 Write these words out spelling them correctly. (You can be as
 creative as you like). Create a word search containing the
 words you found the trickiest.



#### **Science**

Look for plants and animals in your garden. Draw and label everything that you find. Can you find any microhabitats?

Have fun and keep busy! I am really missing you and I look forward to seeing you all soon!

Mrs Rouse ©

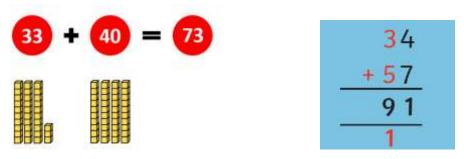
Hi guys,

How are you all? It has been lovely seeing all your projects. Well done, keep up the good work. I have been doing lots of baking this week. I have made biscuits, cakes and bread rolls! They were yummy!

It has been good to hear what you have been doing. Remember to keep reading and if you do read a good book, please let us know. I miss you all and hope to see you soon.

From Mrs Witherington

# Maths - Addition using partitioning or column addition



Use one of the methods above to solve these sums.

# Challenge:

## Example description:

Walking through the lush, peaceful forest George suddenly stopped and stared in wonder. When he looked around, he saw magnificent beech trees, green moss and beautiful bluebells. In the beech trees, squirrels were busy gathering delicious nuts. When he listened carefully, he could hear blackbirds singing quietly and the wind gently rustling in the trees. He was amazed to see an elegant deer running through the forest and jumping over the fallen tree. He picked up a long, smooth stick that was lying on the ground. When he breathed in, he could smell the pine trees and the sweet scent of the bluebells. What a delightful forest it was!